

# Release guide

LuciadFusion 2022.1



# **Contents**

About this release	3
Benefits of the new features	4
Get insights into the user activity via the new events mechanism	
Integrate your business-specific metadata	
Articles to get you started	
Custom authentication	
Configure LuciadFusion in the cloud and serve data from Amazon S3	7
Improvements for customers in the aviation domain	
Extension of ASTERIX support	
Extension of ARINC support	
Other improvements	



# About this release

The 2022.1 release focuses on the integration of LuciadFusion within your projects. We extended the LuciadFusion API on three fronts: notifications about events via the Java API, integration of your business-specific metadata and integration of your authentication solution. Additionally, LuciadFusion now supports serving data stored in S3. This document provides a comprehensive overview of these features and some other improvements.

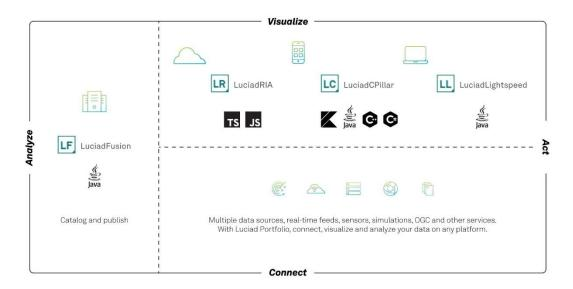


Figure 1: The Luciad portfolio



# Benefits of the new features

# Get insights into the user activity via the new events mechanism

LuciadFusion Studio not only provides a GUI through which users can interact with the platform, but also offers a Java and a REST API for developers to programmatically manage data, define products, add, start and stop services. In this release, LuciadFusion introduces a new Java events API. This API allows you as a developer to get notifications about several types of events that are happening within the LuciadFusion instance.

You can now request to be notified of the following types of events:

- Create, read, update and delete (CRUD) operations on data, products, styles and services
- Jobs are started/stopped
- Services are accessed
- Configuration of data roots

The new API is based on the Spring events mechanism.

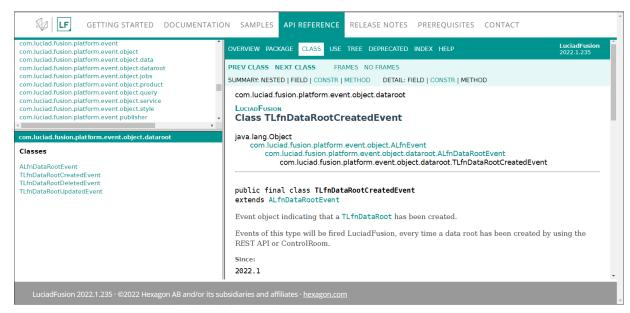


Figure 2: Java API which lists the events you can listen to

## Sample code to get you started

Because we're using Spring to publish events in LuciadFusion, it's easy to listen to these events by using a Spring annotation called @EventListener. This is demonstrated in Figure 3.



Figure 3: Sample code snippet for listening to events

We added a new article titled "Listening for LuciadFusion events," which summarizes the new API and provides code snippets to get you started. The article titled "Add a custom service type" was also extended to reflect the new capability.



# Listening for LuciadFusion events

When some actions occur in the LuciadFusion application, the system will publish an event. In this tutorial, we show how you can extend the LuciadFusion platform and get notified of these events.

These types of actions can trigger events:

- . A user action, such as adding a data root or creating a service
- Automatic actions, such as the start of a scheduled crawl job

## Listening to events

#### The basics

The LuciadFusion platform uses the Spring events mechanism for publishing events. For general information on how this works, see the Spring reference documentation. The easiest way to get notified of events is using the Spring @EventListener annotation.

This first snippet shows how to listen for all events that are published by the LuciadFusion platform:

By changing the type of the argument, you can narrow the handler down to more specific events:

```
1 @EventListener
2 public void handleSpecificEvent(TLfnProductCreatedEvent aEvent) {
3    System.out.println("A new Product has been created: " + aEvent.getProduct());
4 }
```

For an overview of available event types, see Overview of LuciadFusion event types.

Figure 4: We added a dedicated article on event handling.

# Integrate your business-specific metadata

The LuciadFusion built-in catalog service relies on the ISO 19115 metadata standard. Based on your project, you may need business-specific metadata models.

The LuciadFusion API now supports other metadata models. You can add and register them with the LuciadFusion platform. Once the metadata models have been added and registered, LuciadFusion



monitors all metadata, including the files with the new formats. When the metadata files have been updated, LuciadFusion crawls the directory again and refreshes the metadata.

You can now query your data, based on the custom metadata, using the REST API. Queries are written in RSQL and can reference the attributes present in your metadata. These attributes can be previously existing standard properties such as title, abstract or keywords, but also any element from your newly defined metadata models as described above.

### Articles to get you started

To get started adding your metadata, see the articles "How to plug in your own metadata format," "Support a custom metadata format" and "Extending LuciadFusion with custom data properties." Specifically for querying, you can find more information in the articles "Querying data resources based on queryable metadata properties" and "Using custom properties with Data."

In Figure 5, you can see how to use the REST API to filter data based on an RSQL query.

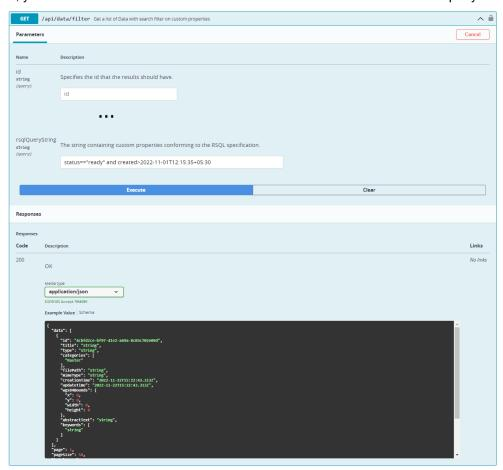


Figure 5: Query data by using RSQL

# Custom authentication

LuciadFusion offers built-in security configuration options, including some authentication settings and managers. The pre-defined authentication managers support user authentication against an Active Directory server, user authentication against an LDAP server and a fallback option for defining users within the LuciadFusion configuration file. This last option is not recommended in a production environment. This release of LuciadFusion facilitates the integration of your own authentication system.



LuciadFusion is a Spring-based application, so you can use the Spring framework to extend the existing capabilities of the LuciadFusion server. You can now use Spring to integrate a custom authentication logic overriding the built-in default LuciadFusion Platform security layer.

### Sample code to get you started

The "samples.fusion.platform.security" package illustrates how custom authentication can be performed using user credentials stored in a database. We also added the article "How to plug in your custom user authentication logic."

# Configure LuciadFusion in the cloud and serve data from Amazon S3

This release extends LuciadFusion with the capability to serve data stored on Amazon Simple Storage Service (Amazon S3). Amazon S3 is an object storage service that offers scalability, data availability, security and performance.

The API added in version 2022.1 allows you to connect to S3 buckets and write your own implementation for other cloud storage solutions.

## Sample code to get you started

We added some articles guiding you to use LuciadFusion on a cloud platform. See "LuciadFusion on AWS" and "Decoding data from AWS S3." All information is conveniently grouped via the link LuciadFusion Platform: Cloud integration.

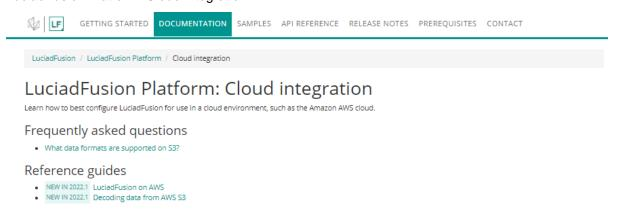


Figure 6: We added documentation for configuring LuciadFusion in the cloud.



# Improvements for customers in the aviation domain

For the 2022.1 release, we enhanced LuciadFusion with a set of improvements particularly useful for our customers within the aviation domain. These enhancements are bundled in this section.

## Extension of ASTERIX support

LuciadFusion has supported the All-purpose Structured EUROCONTROL Surveillance Information Exchange (ASTERIX) format for many years. As an illustration of our continued backing of this standard, we have upgraded our support for ASTERIX Category 48 to version 1.21.

### **Extension of ARINC support**

Following our extension of the DAFIFT aviation format for Minimum Sector Altitude features in LuciadFusion version 2022.0, we now also support this feature in our ARINC decoder. This data defines the lowest altitude that provides a minimum clearance of 1000 feet above all objects located within a circle sector (for example, around a navigational aid).

# Other improvements

- For quite some time, LuciadFusion has supported the Canadian Geodetic Vertical Datum 1928 (CGVD 28). We have now extended this support with the Canadian Geodetic Vertical Datum of 2013 (CGVD2013).
- LuciadFusion uses the ECW SDK¹ to add support for the efficient ECW image format. As of
  this release, LuciadFusion integrates the latest ECW SDK v6.0. This upgrade ensures that, as
  a Hexagon product, LuciadFusion uses the latest features and optimizations available,
  offering optimal ECW handling within the product.
- You can now programmatically customize the styling of WMTS layers. To enable this, we
  introduced a new service, ILcdWMTSGXYLayerFactory, plugging into the LuciadFusion
  platform. Like its existing WMS counterpart, it gives you access to the WMTS request
  parameters, which you can use to determine the styling of the data.

<sup>&</sup>lt;sup>1</sup> https://bynder.hexagon.com/m/3dab4b4268e27bd6/original/Hexagon\_GSP\_ECW\_JP2\_SDK\_Product\_Sheet.pdf



# **About Hexagon**

Hexagon is a global leader in digital reality solutions, combining sensor, software and autonomous technologies. We are putting data to work to boost efficiency, productivity, quality and safety across industrial, manufacturing, infrastructure, public sector, and mobility applications.

Our technologies are shaping production and people-related ecosystems to become increasingly connected and autonomous — ensuring a scalable, sustainable future.

Hexagon's Safety, Infrastructure & Geospatial division improves the resilience and sustainability of the world's critical services and infrastructure. Our solutions turn complex data about people, places and assets into meaningful information and capabilities for better, faster decision-making in public safety, utilities, defense, transportation and government.

Hexagon (Nasdaq Stockholm: HEXA B) has approximately 23,000 employees in 50 countries and net sales of approximately 4.3bn EUR. Learn more at hexagon.com and follow us @HexagonAB.

#### Copyright

© 2023 Hexagon AB and/or its subsidiaries and affiliates. All rights reserved

Warning: The product made the subject of this documentation, including the computer program, icons, graphical symbols, file formats, audio-visual displays and documentation (including this documentation) (collectively, the "Subject Product") may be used only as permitted under the applicable software license agreement, and subject to all limitations and terms applicable to use of the Subject Product therein. The Subject Product contains confidential and proprietary information of Intergraph Corporation, a member of the Hexagon Group of companies ("Hexagon"), its affiliates, and/or third parties. As such, the Subject Product is protected by patent, trademark, copyright and/or trade secret law and may not be transferred, assigned, provided, or otherwise made available to any third party in violation of applicable terms and conditions cited further below.

#### Terms of Use

By installing, copying, downloading, accessing, viewing, or otherwise using the Subject Product, you agree to be bound by the terms of the EULA found here: https://legaldocs.hexagon.com/sig/Licenses/EULA\_SA\_SIG-Eng\_062021.pdf.

#### **Disclaimers**

Hexagon and its suppliers believe the information in this publication is accurate as of its publication date. Hexagon is not responsible for any error that may appear in this document. The information and the software discussed in this document are subject to change without notice.

Language Translation Disclaimer: The official version of the Documentation is in English. Any translation of this document into a language other than English is not an official version and has been provided for convenience only. Some portions of a translation may have been created using machine translation. Any translation is provided "as is." Any discrepancies or differences occurring in a translation versus the official English version are not binding and have no legal effect for compliance or enforcement purposes. Hexagon disclaims any and all warranties, whether express or implied, as to the accuracy of any translation.

Reasonable efforts have been made to provide an accurate translation; however, no translation, whether automated or provided by human translators is perfect. If any questions arise related to the accuracy of the information contained in a translated version of Documentation, please refer to its official English version. Additionally, some text, graphics, PDF documents, and/or other accompanying material may not have been translated.



#### Links To Third Party Websites

This Document may provide links to third party websites for your convenience and information. Third party websites will be governed by their own terms and conditions. Hexagon does not endorse companies or products to which it links.

Third party websites are owned and operated by independent parties over which Hexagon has no control. Hexagon shall not have any liability resulting from your use of the third party website. Any link you make to or from the third party website will be at your own risk and any information you share with the third party website will be subject to the terms of the third party website, including those relating to confidentiality, data privacy, and security.

Hexagon provides access to Hexagon international data and, therefore, may contain references or cross references to Hexagon products, programs and services that are not announced in your country. These references do not imply that Hexagon intends to announce such products, programs or services in your country.

#### Revisions

Hexagon reserves the right to revise these Terms at any time. You are responsible for regularly reviewing these Terms. Your continued use of this Document after the effective date of such changes constitutes your acceptance of and agreement to such changes.

#### Questions

Contact us with any questions regarding these Terms.